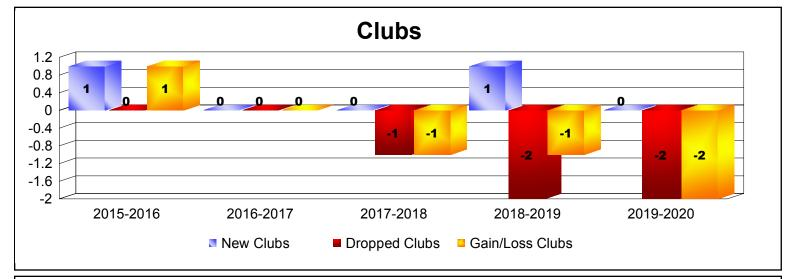
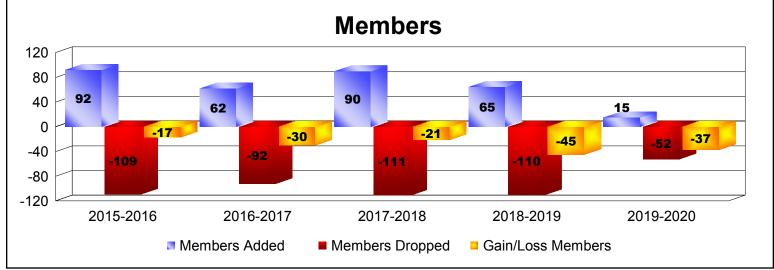
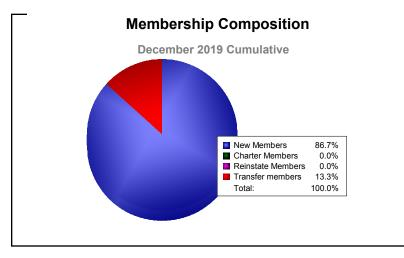
District 6 C

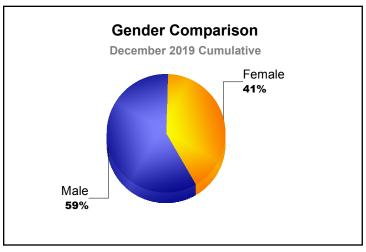
As of December 2019 Cumulative

Year	New Clubs	Dropped Clubs	Gain/ Loss Clubs	New Members	Charter Members	Reinstate Members	Transfer Members	Total Member Added	Total Members Dropped	Gain/ Loss Members
2015-2016	1	0	1	61	23	2	6	92	-109	-17
2016-2017	0	0	0	57	0	4	1	62	-92	-30
2017-2018	0	-1	-1	79	0	1	10	90	-111	-21
2018-2019	1	-2	-1	29	35	0	1	65	-110	-45
2019-2020	0	-2	-2	13	0	0	2	15	-52	-37
Average	0	-1	-1	48	12	1	4	65	-95	-30









MBR0065 Page 1 of 1 1/6/2020 4:35:19AM